

Designer Series

Model Number

Size

Type

Bezel

Colors

Storage

Burners

Center

Left Rear

Griddle

Broiler

Right Rear

Left Front

Right Front

Seneral Features

Clock and Timer

Liquid Propane (LP)

Power Requirements

Flame Failure Safety Device

Oven Capacity (Cu Ft.)

European Convection

Convection Element

Glide Rack Support

Height (in) w/o Backguard

Height (in) of Backguard

Convection Fan

Broiler Power

Oven Power

Pullout Rack

Broiler Pan

Width (in)

Depth (in)

Weight (lbs.)

Control Knobs

36" Single Oven Dual Fuel Range

Specifications

VDFSGE365

36"

Dual Fuel

Yes

Brushed Metal Finish Chromed

Stainless Steel, White, Matte Black,

Burgundy, Gloss Black, Slate Gray

Pull out Drawer

Kit Included

120/240 Volt 60Hz. 30 Amp

5 Sealed BRASS

12,000 BTU

12,000 BTU

1,000 - 17,000 BTU

8,000 BTU

8,000 BTU

Optional

Yes

5 cu. Ft

Yes - 2 Fans

Yes

Yes - Closed Door

3.000 W

3,100 W

1,300 W

2

1

Included

35 %

35 7/16" – 37 1/4"

7/8"

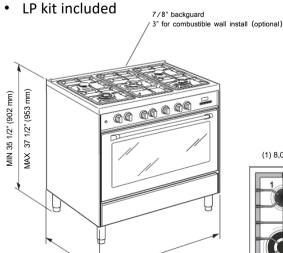
25 1/4"

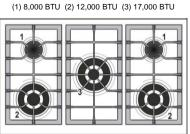
270

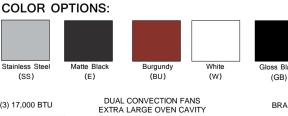


GENERAL FEATURES

- Stainless Steel Cooktop
- Electronic ignition
- Stainless Steel round oven handle
- Color Matched Control Panel
- Telescopic Gliding Rack Support (1 included)
- 7 Rack Positions
- Soft Close Hinges
- 'Giant' Oven Cavity
- Dual Convection Fans
- · 4 Interior halogen lights
- 7/8" Backguard (attached in carton)











Slate Grav

(SG)

35 7/8" (911 mm)

25 1/4" (641 mm)